Converge® Multi-Cook Oven

CE

Converge® Multi-Cook Ovens combine the flexibility of a multicook oven, power of Structured Air Technology®, and the versatility of combi cooking in each oven chamber. Controlled humidity to execute an all-day menu and boost production capacity. Increase production capacity without increasing labor. Two or three independent ovens in one give you the freedom to steam, air fry, bake, grill and more at the same time without flavor transfer—all in a ventless, self-cleaning design.

Control the temperature, fan speed, humidity level and cook time in each individual oven chamber.

Exclusive Structured Air Technology® delivers focused heat for faster, more even cooking and consistent, high-quality results.

Reduce labor by eliminating extra steps in food production and the need to watch and rotate pans.

An advanced control—designed intentionally simple—features an intuitive, user-friendly interface and programmable recipes to ensure consistency with each cook.

ChefLinc™, cloud-based remote oven management software, streamlines processes and maximizes profits with data-driven insights (deluxe control only).

ISO 9001:2015-certified.

Standard features

- Three cooking modes—steam, convection, and combination
- Single-point probe on Deluxe control models
- Programmable, touchscreen control
- Easy recipe upload/download via USB port
- Four fully automated cleaning cycles
- Integrated catalyst wash
- Front-accessible and retractable rinse hose
- LED illuminated door handle is designed for the needs of the busy kitchen, and provides visual notification of the oven status
- Absolute Humidity Control™ allows for selection any humidity level from 0-100% to maximize food quality, texture, and yield
- EPA 202 compliant



2 CMC-H2H: 2 GN 1/1 pans—530mm x 325mm x 100mm or 2 GN 2/3 pans—354mm x 325mm x 100mm

3 CMC-H3H: 3 GN 1/1 pans—530mm x 325mm x 100mm or 3 GN 2/3 pans-354mm x 325mm x 100mm















CMC-H3H

CMC-H2H

Configurations (select one)

Models

□ CMC-H2H □ CMC-H3H

Control

□ Deluxe ☐ Simple

Door swing

☐ Right hinged □ Left hinged

Electrical CMC-H2H

☐ 380-415V, 3PH, 16A, No cord, no plug

Electrical CMC-H3H

☐ 380-415V, 3PH, 32A, No cord, no plug

Accessories (select all that apply)

Casters and legs

- ☐ Mobile base with 76mm casters (5031664)
- □ 110mm adjustable legs, set of four (5031908)
- ☐ Seismic legs, set of four (5032087)

Cookware

- ☐ Pan, pizza screen 360mm (PN-47175)
- ☐ Pan, grill, corrugated (PN-47173)
- ☐ Pan, egg, 6-count (PN-47177)
- □ Pan, egg, 9-count (PN-47178)
- ☐ Probe, T-shape (PR-37158)

Cleaning

- ☐ Automatic tablet-based cleaning system, standard
- ☐ Cleaner, non-caustic, 90 count tablet (CE-47853)
- ☐ Catalyst wash, descale, 30 count tablet, [CE-47859]

Water treatment

☐ RO system OPS175CR/5 (5031203)

Plumbing and Electic kit

- ☐ CPVC, 30A [5032853]
- ☐ CPVC, 40A [5032854]
- ☐ Copper, 30A (5032855)
- ☐ Copper, 40A [5032856]

Plumbing only kit

- □ CPVC [5033029]
- □ Copper (5033030)

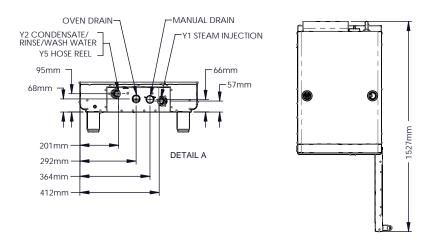
Installation options (select one)

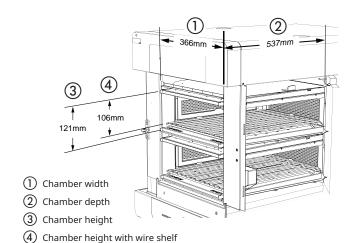
- ☐ Alto-Shaam Combination Factory Authorized Installation Program available in the U.S. and Canada only
- ☐ Installation Start-Up Check—available through an Alto-Shaam authorized service agency

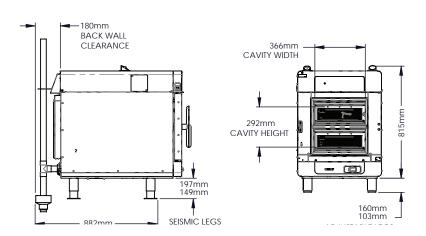
Converge® Multi-Cook Oven

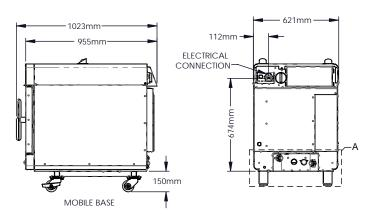


CMC-H2H











 Model
 Exterior (H x W x D)

 CMC-H2H
 975mm x 621mm x 1023mm

Model Ship Dimensions (L x W x H)*
CMC-H2H 1219mm x 737mm x 1422mm

Interior (H x W x D) 292mm x 366mm x 537mm

Ship Weight 181 kg

Net Weight 138 kg



CMC-H2H	V	Ph	Hz	Awg	IEC	Α	Breaker (A)*	kW	Plug Configuration**
380-415V	380	3	50/60	_	2.5	11	16	7.5	No cord, no plug
	415	3	50/60	_	2.5	12	16	8.9	No cord, no plug

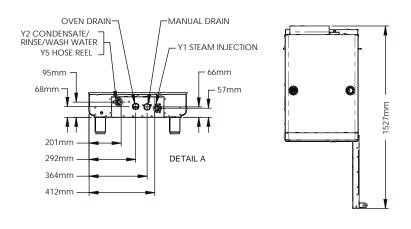
^{**}Electrical connections must meet all applicable federal, state, and local codes.

^{*} For use on individual branch circuit only.

Converge® Multi-Cook Oven







3 4 366mm 537mm

121mm 106mm

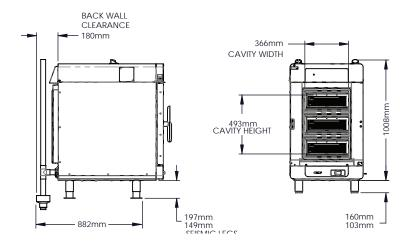
121mm

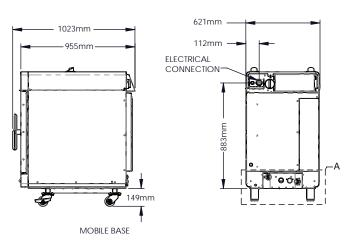
1 Chamber width

2 Chamber depth

3 Chamber height

4 Chamber height with wire shelf







Model Exterior (H x W x D) CMC-H3H 1168mm x 621mm x 1023mm

Model Ship Dimensions (L x W x H)*
CMC-H3H 1219mm x 737mm x 1422mm

Interior (H x W x D) 366mm x 373mm x 537mm

Ship Weight 222 kg

Net Weight 179 kg



СМС-Н3Н	٧	Ph	Hz	Awg	IEC	Α	Breaker (A)*	kW	Plug Configuration**
380-415V	380	3	50/60	_	6.0	17	32	11.3	No cord, no plug
	415	3	50/60	_	6.0	19	32	13.4	No cord, no plug

^{**}Electrical connections must meet all applicable federal, state, and local codes.

^{*} For use on individual branch circuit only.

Converge® Multi-Cook Oven





51mm* Тор: Left: 51mm Right: 51mm Front: 508mm Back: 179 mm



- The oven must be installed level.
- Water supply shut-off valve and back-flow preventer when required by local code.
- Drain must not be located directly underneath the appliance.
- Oven not intended for built-in installation.



Heat of rejection

	Heat Gain	Heat Gair
	qs,	qs,
	BTU/hr	kW
CMC-H2H	471	0.14
CMC-H3H	706	0.21



Noise emissions

Without hood system, a maximum 63.3 dBA was measured at 1 m from unit.



Water requirements (per oven)

- Two cold water inlets drinking quality
- One treated water inlet: 3/4" NPT male connection. Line pressure 200 kPa minimum dynamic and 600 kPa maximum static at a minimum flow rate of 0.6 L/min.
- One untreated water inlet: 3/4" NPT male connection. Line pressure 200 kPa minimum dynamic and 600 kPa maximum static at a minimum flow rate of 15 L/min.
- Water drain: 40mm connection with a vertical vent to extend above the exhaust vent. Materials must withstand temperatures up to 93°C.
- Water supply connections to be 3/4" NPT male fittings.



Water Quality Standards

It is the sole responsibility of the owner/operator/purchaser of this equipment to verify that the incoming water supply is comprehensively tested and, if required, a means of "water treatment" provided that would meet compliance requirements with the published water quality standards shown below. Non-compliance with these minimum standards will potentially damage this equipment and/or components and void the original equipment manufacturer's warranty. Alto-Shaam recommends using the Alto-Shaam Reverse Osmosis System to properly treat your water.



Clearance requirements for water filtration system

Do not install a water filtration system behind unit.

Inlet Water Requirements						
Contaminant	Treated Water	Untreated Water				
Free Chlorine	Less than 0.1 ppm (mg/L)	Less than 0.1 ppm [mg/L]				
Hardness	30-70 ppm	30-70 ppm				
Chloride	Less than 30 ppm (mg/L)	Less than 30 ppm [mg/L]				
рН	7.0 to 8.5	7.0 to 8.5				
Silica	Less than 12 ppm [mg/L]	Less than 12 ppm [mg/L]				
Total Dissolved Solids (tds)	50-125 ppm	50-360 ppm				

^{* 457}mm recommended for service access